



Sunny Day Number File Folder









Sunny Day Number File Folder

instructions: Copy pages 1-4

Page 1: cover, paste on front of file folder

Page 2: paste inside file folder Page 3: Paste inside file folder

Laminate folder. Place sticky back Velcro soft side on scenery, various places to hold numbers and then in center of suns.

Page 4: Cut, laminate, cut again, and place sticky Velcro back, rough side, on back of numbers. Place on holding page.

