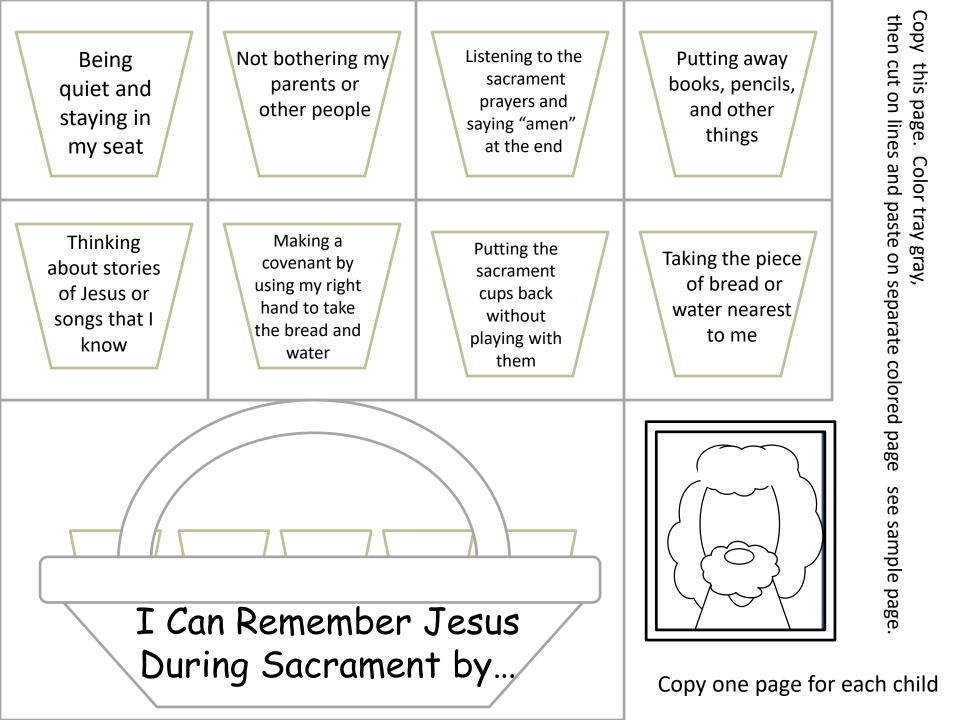
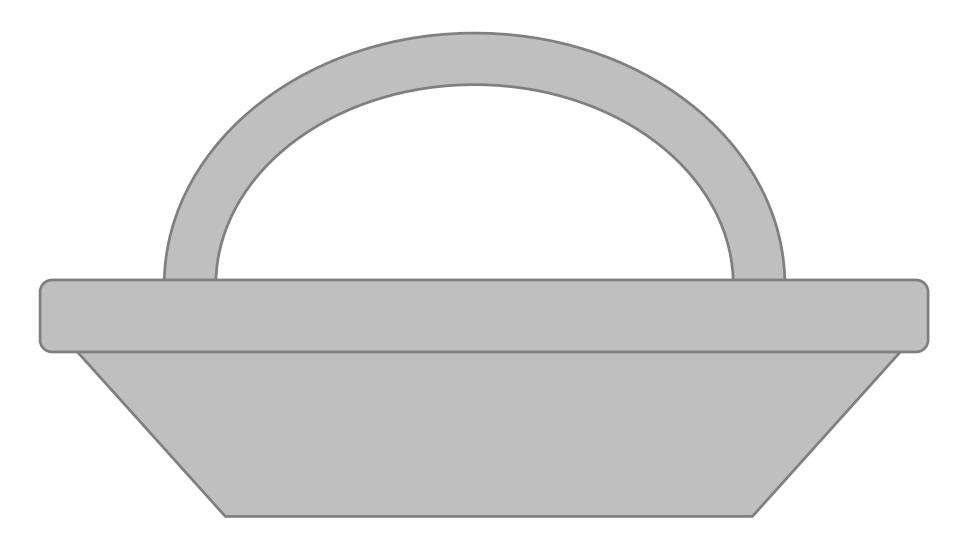


Copy cups and sacrament tray page. Color tray gray, then cut on lines and paste on separate colored page





Copy and cut out for lesson

Laminate if possible. Copy and cut cups and tape them to the back of the tray and have children pick cups, read and discuss.

See also Primary 2 A Manual Lesson #38

Cups for lesson. Copy 1 page, cut out, laminate if possible, tape on back of tray.

Listening to the sacrament prayers and saying "amen" at the end

Putting away pencils, and other things Taking the piece of bread and water nearest to me

Thinking about the stories of Jesus or songs that I know

Being bne teinp ni gniyets fees ym


Not bothering my parents or other people Putting the sacrament cups back without playing with them

Looking at the pictures in my Book of Mormon Making a covenant by using my right hand to take the bread and water

Thinking about lessons I learn in Primary Thinking Atonement Jesus made for me

Thinking about the Sacrifice Jesus made on the cross for me

Use the blank ones for your own ideas of what to do during the sacrament.



Use the blank ones for your own ideas of what to do during the sacrament.