


Cut and paste booklet
























This makes 2 booklets:

Take two pieces of different colored paper

Cut lengthwise in half

Put together and separate (about ½ inch between colors) alternating colors—see sample page

Staple edges

Copy, cut, and color story

Paste on story with Title on the front page

