

Instructions:

Page 1; Sample page

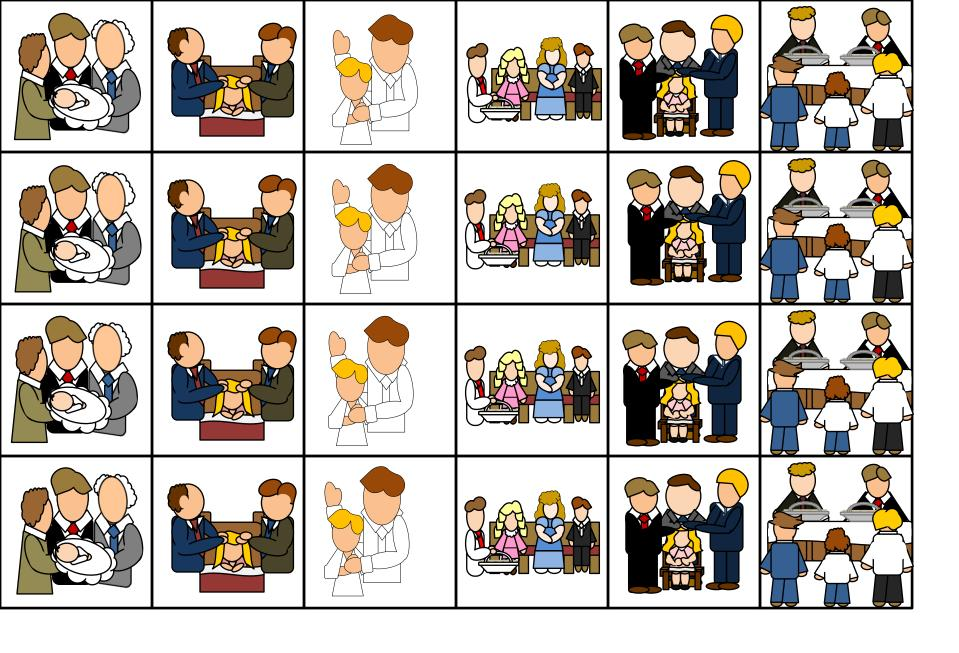
Page 3: Set of Priesthood pictures. Copy and cut and paste on flowers then paste on wreath.

Page 4: Priesthood pictures to color.


Page 5: Flowers. Copy on colored paper or scrapbook paper. Cut. Set of 2 for each child.

Page 6: Wreath. Or you can us a paper plate.


Page 7: Page 7-8: Pictures you can use for Lesson.



Copy and cut. Paste on Flower. Set of 4



Copy and cut. Black and White. Color your own. Set of 4



Copy on colored paper or scrapbook paper, or have them color the flowers Paste the priesthood pictures in center of flower and then paste around the wreath

