

Instructions:

Page 1: Sample Page

Page 2: Instructions

You have several options depending on the time you have in classroom

Option 1:

Page 3: Colored sheet. Copy, cut, and paste on page 4 matching scripture with story

Page 4: copy (blank sheet)

Option 2:

Page 5: Colored sheet. Copy, cut and paste the sticks on page 6 matching scripture with story

Page 6: Colored sheet Band-Aids

Option 3:

Page 7: Black and white sticks to paste on page 8

Page 8: Black and white Band-Aids

Page 9-10: Colored Band-Aids for lesson. Copy, cut, and laminate

Page 11: Copy on Colored paper and use for tin can for lesson

Page 12-13: Black and White Band-Aids...copy on pink or flesh colored paper for lesson

Matthew 8:5-10, 13

Healing the centurion's servant

Mark 1:40-45

Healing the leper

Luke 4:38-40


Healing
Peter's
mother-in-law

Luke 7:11-17

Raising widow's son from the dead

John 4:46-54

Healing the nobleman's son

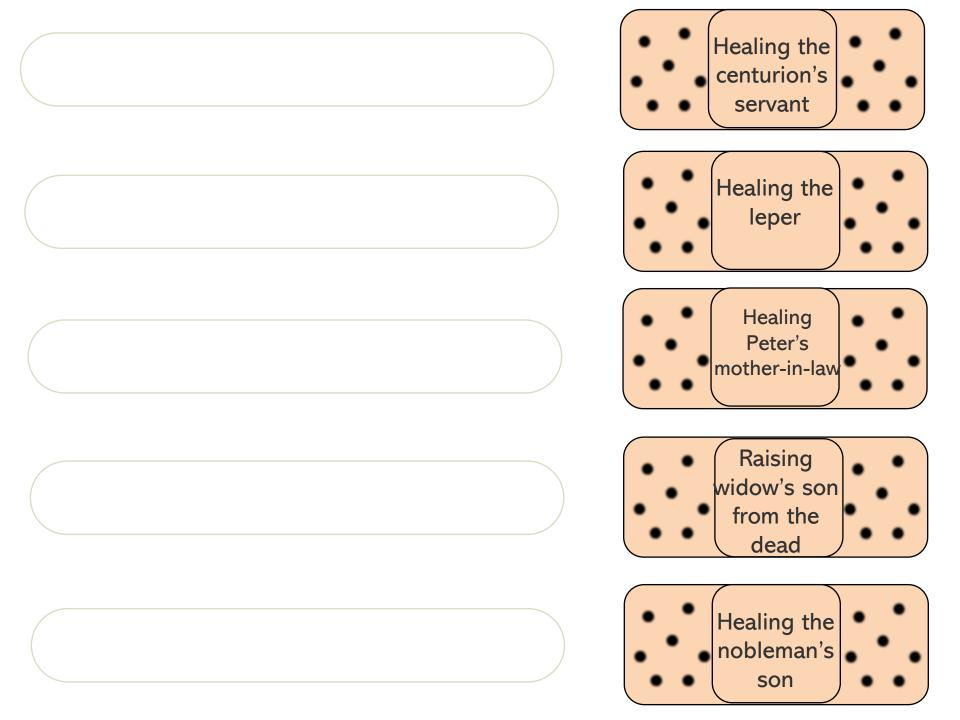


Matthew 8:5-10, 13

Mark 1:40-45

Luke 4:38-40

Luke 7:11-17




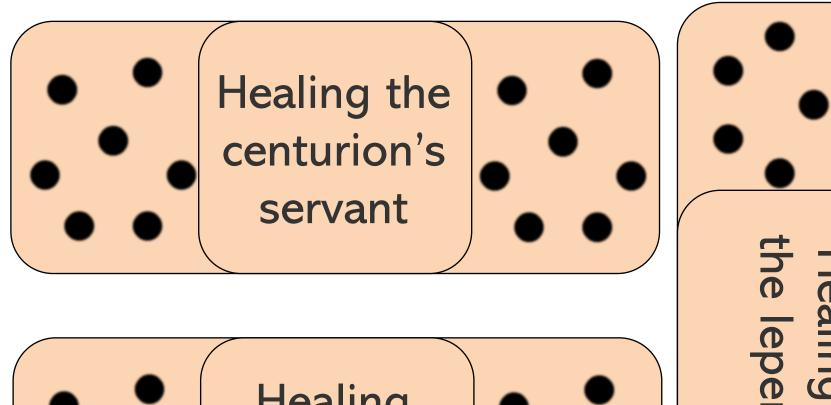
Matthew 8:5–10, 13

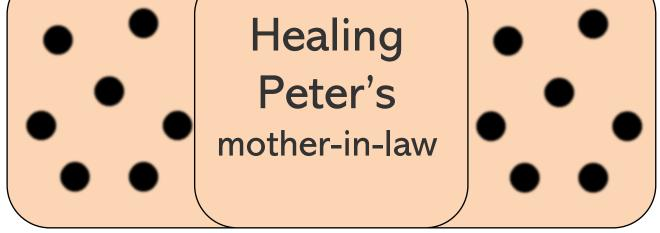
Mark 1:40-45

Luke 4:38-40

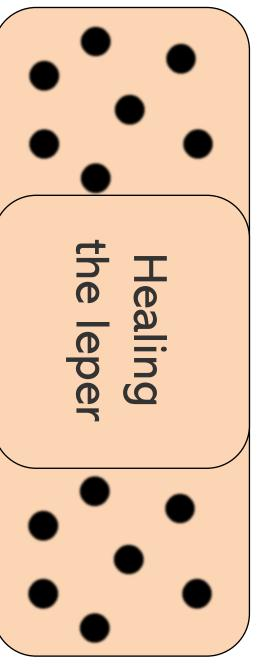
Luke 7:11-17

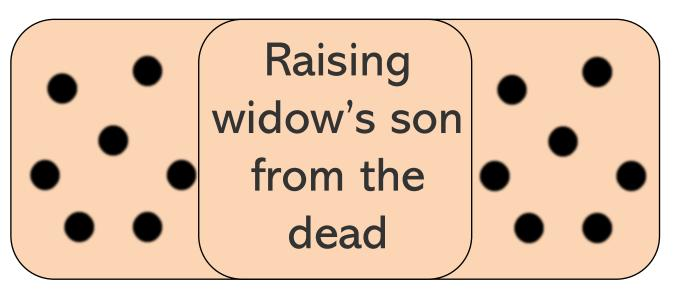






To use during lesson. Place on board. Have a child pick a stick with scripture on it. Find the scripture...read it...then match it with the Band-Aide on the board





Copy off scriptures, cut and paste on tongue depressors—place in can

Matthew 8:5-10, 13

Mark 1:40-45

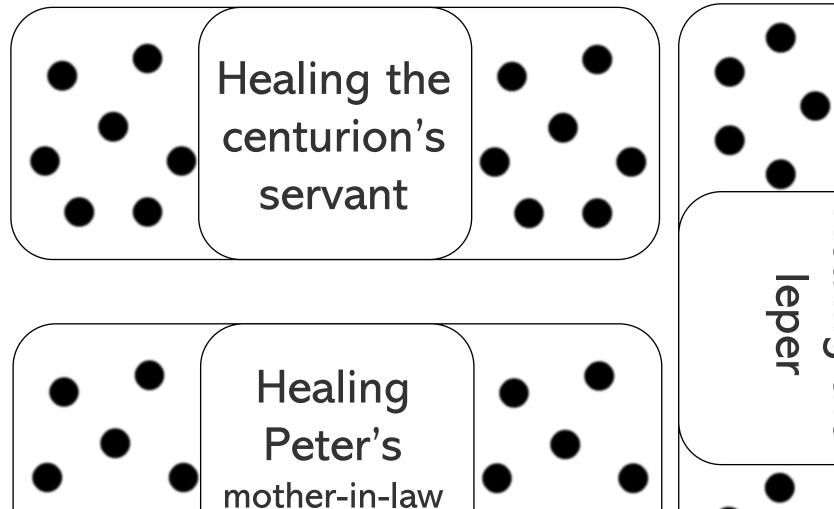
Luke 4:38-40

Luke 7:11-17



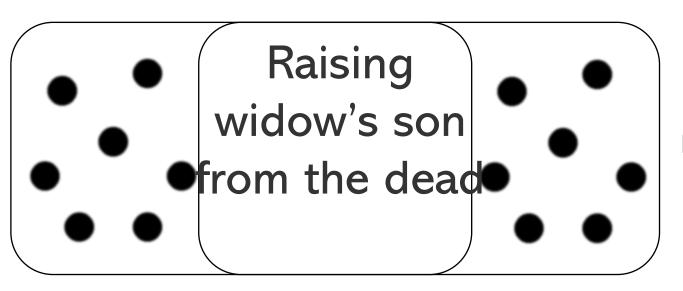
Jesus Christ Heals the Sick

Label for Can
Copy on colored paper and tape around an empty tin can
Depending on the can, you might need extra paper to go around the can



To use during lesson. Place on board. Have a child pick a stick with scripture on it. Find the scripture...read it...then match it with the band-aide on the board





Copy off scriptures, cut and paste on tongue depressors—place in can

Matthew 8:5-10, 13

Mark 1:40-45

Luke 4:38-40

Luke 7:11-17

